

		_		
TABLE 1: WIRE RUN LIST				
PIN	WIRE COLORS			
5	RED			
1	BLACK			
2, 4	JUMPER WIRE			

*JUMP PINS 2 & 4

	REVISIONS						
REV.	DESCRIPTION	PTION DATE					
I	REMOVED PCB FROM BOM, UPDATED WIRE RUN LIST.	1/15/2021	МОВ				
J	CHANGED ITEM NO. 1 PN, ADDED HI-POT NOTES	3/29/2022	МОВ				

	TABLE 2: WIRE LENGTH CHART							
	PART NUMBER & PART MARKING	"-XX" DIMENSION (INCHES)	TOLERANCE (INCHES)					
	191004F-01-ND	12	+1.0", -0.0"					
	191004F-02-ND	24	+2.0", -0.0"					
	191004F-03-ND	36	+2.0", -0.0"					
	191004F-04-ND	48	+2.0", -0.0"					
	191004F-05-ND	60	+2.0", -0.0"					
	191004F-06-ND	72	+4.0", -0.0"					
	191004F-08-ND	96	+4.0", -0.0"					
	191004F-10-ND	120	+4.0", -0.0"					
	191004F-12-ND	144	+6.0", -0.0"					
	191004F-15-ND	216	+6.0", -0.0"					
	191004F-20-ND	240	+6.0", -0.0"					








TABLE 2: BILL OF MATERIALS					
ITEM NO.	ITEM NO. PART NO		NAME/DESCRIPTION ABLE, 2C, AWG 20, PU JACKET, 4.6MM OD		
1	202C-U07A	XX	CABLE, 2C, AWG 20, PU JACKET, 4.6MM OD		
2	CONN-BA5590-MT	1	Male BA5590 with Threaded Backshell		
3	SR:0024	1	THREADED STRAIN RELIEF		

NOTES:

- WIRE FUNCTION: SEE TABLE 1 WIRE RUN LIST.
- CABLE LENGTH: "-XX" AS PER PO.
- ASSEMBLY TO BE 100% TESTED FOR CONTINUITY, SHORTS, AND JACKET RESISTANCE. (250V @ 100MOHM MIN) SOLDERING: IAW IPC-J-STD-001 CLASS II AS APPLICABLE.
- IDENTIFICATION: BAG AND INDENTIFY ON PACKAGING THE FOLLOWING INFORMATION FOR EACH PART DELIVERED.

PN: 191004F-XX-ND REV. X ("-XX" & REV AS PER PO)

CAGE CODE: 1HJX9

MFD: MM/YY

- REFERENCE SUPPLYNET FILE NUMBER SN0617.
- MANUFACTURE AND INSPECT IAW IPC/WHMA A-620 CLASS 2.

				REF.	NUM	MBER: SN	ا10617	
UNLESS OTHERWISE SPECIFIED:		NAME	DATE	Cunn	ılııNo	706 EXECUTIVE	BLVD.	
DIMENSIONS ARE IN: INCHES TOLERANCES: XX: ± 0.03	DRAWN	LS	3/29/2019	anhh	IIYIIG	VALLEY COTTAG	E. NY 1098	89
	CHECKED	RB	3/29/2019	TITLE:	D A E	EON MAIE D	A TTED	,
	COMMENTS:	AND COM	NFIDENTIAL	BA5590 MALE BATTERY CONNECTOR WITH POLYURETHANE JACKET, 24V, VARIABLE LENGTH				
GEOMETRIC TOLERANCING PER: ASME Y14.5 - 2009 MATERIAL: SEE DRAWING NOTES	THE INFORMATION CONTAINED IN THIS DRAWING IS THE SOLE PROPERTY OF SUPPLYNET, INC. ANY REPRODUCTION IN PART OR AS A WHOLE WITHOUT THE WRITTEN PERMISSION OF SUPPLYNET INC. IS PROHIBITED.		SIZE B	DWG.	NO. 004F-XX-	-ND	REV	
FINISH: SEE DRAWING NOTES DO NOT SCALE DRAWING	CAGE CO	DDE: 1	HJX9	SCAL	E: NA	WEIGHT:	SHEE	T 1 OF 2

SHEET 1 OF 2

